Energy Recovery Linac & Ultimate Light Source Overview



Don Bilderback

CHESS & Applied Physics dhb2@cornell.edu

- Need for better x-ray sources
- PEP-X as example of ULS
- Cornell ERL as example of ERL
- Example experiments that can use the unique properties of an ULS or ERL

Starting Perspective of 3rd Generation Storage Ring Developer/User



My experiment could use:

- Higher spectral brightness
- More x-ray flux
- Shorter pulse length
- More coherent x-rays
- etc.

Can quantify the need for better SR beams still further!

Some user answers:

A lot of photons into a small spot A lot of photons into a large area

A lot of coherent photons A high coherent fraction

A lot of photons in a short pulse A lot of photons in a long pulse

A high pulse repetition rate A low pulse repetition rate

Not too many photons nm spatial resolution

Femtosecond pump-probe timing stability 0.1% intensity stability

50 keV photons 280 eV photons

10⁻⁶ energy bandwidth (meV) 10⁻² energy bandwidth

fast switched polarization etc.....

Taken from talk: Performance Metrics of Future Light Sources, by Robert Hettel, SLAC, ICXFA Future Light Sources 2010, March 1, 2010 at SLAC:






Properties of the x-ray beam directly depend on the properties of the electron source and the properties of the magnet or insertion device producing the x-rays

The technology depends on the purpose





Speed: Koenigsegg CCX from Sweden. It can go from 0 to 60 mph in 3.2 seconds



Carrying Capacity: Chevy Silverado 2011 ½ Ton Pickup

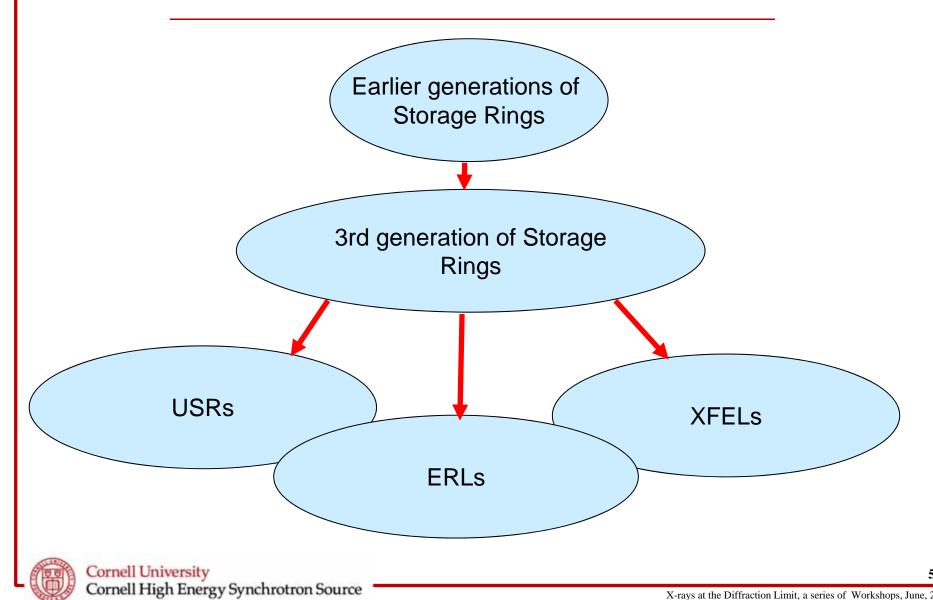


Comfort & Livability Tiffin 45' RV 2011



SR Technology





Comparison of SR, ERL, XFELs



Flux and Brilliance

Comparison of flux and brilliance between the ESRF and some proposed sources including the UHXS storage ring source, the Cornell Energy Recovery Linac, and X-ray FEL sources based on Self-Amplified Spontaneous Emission (SASE). Part of the data in this table has been taken from the report "ERL_CHESS_memo_01_002.pdf" available from http://erl.chess.cornell.edu/Papers/Papers.htm

Source Type	ESRF Storage Ring	UHXS Storage Ring	Cornell ERL	LCLS SASE FEL	TESLA SASE FEL	
Electron Energy [GeV]	6	7	5.3	15	25	
Average Current [mA]	200	500	100	7.20E-5	0.063	
Hor. Emittance [nm]	4	0.2	0.15	0.05	0.02	
Vert. Emittance [nm]	0.01	0.005	0.15	0.05	0.02	
FWHM Bunch Length [ps]	35	13	0.3	0.23	0.09	
Undulator Length [m]	5	7	25	100	200	
Fundamental [keV]	8	12	8	10	12.4	
Average Flux [Ph/s/.1%]	1.3E+15	2.0E+16	1.5E+16	2.4E+14	4.0E+17	
Average Brilliance [Ph/s/.1%/mm²/mrad²]	3.1E+20	3.5E+22	1.3E+22	4.2E+22	8.0E+25	
Peak Brilliance [Ph/s/.1%/mm²/mrad²]	3.3E+22	1.0E+25	3.0E+25	1.2E+33	7.0E+33	

Pascal Elleaume, "The Ultimate Hard X-Ray Storage-Ring-Based Light Source", SLAC Beamline, 32-1 (2002).

Disclaimer: Though the comparisons are a bit dated, they are probably correct to within an order of magnitude and are highly dependent on how the electron optics are run for all the choices - and linacs have many choices.


Features of New Light Sources



XFELs: extremely high peak-brightness, coherence and 10 fs pulse length with bunch compression

ERL and Ultimate Ring-based Sources:

- 1. High average brightness (fully coherence at 10 keV),
- 2. Lower peak brightness compared to XFELs
- 3. Higher repetition rate
- 4. Wide energy spectrum and ultra-high energy resolution
 - 1 nm-sized x-ray beams
 - 1 meV energy resolution
 - sub-10 ps pulses
 - desire round electron beams for many of the "probe" technologies
- 5. Support many photon beam lines and serves many users simultaneously
- 6. Many improvements are being made in accelerator hardware/software so the state-of-the-art keeps improving! Cross-fertilization of technologies.
- 7. We X-ray community users/developers have an opportunity to ask what new things we can do with new sources and to articulate what could be done if parameter "X" were made "better" or "improved further".



PEP-X Baseline Concept

from Bob Hettel, 5/30/2011

C = 2.2 kmMax stored bunches =3,400 RF frequency = 476 MHz

E = 4.5 GeV

I = 1.5 A

 ε_x = 150 pm-rad

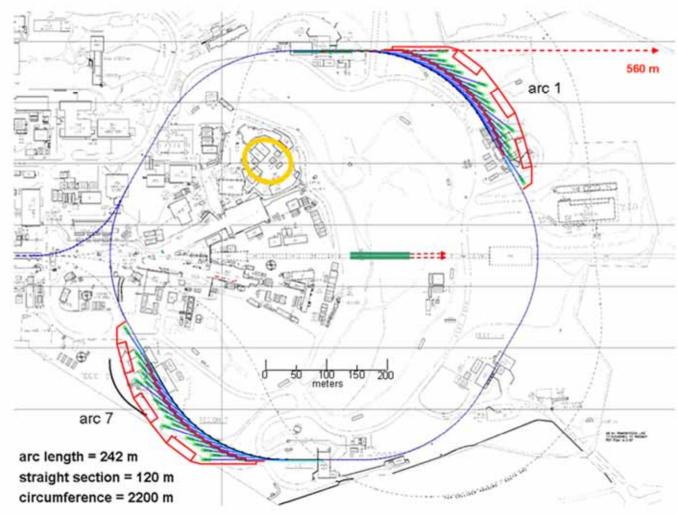
(~0.06 nm-rad w/o IBS)

 $\varepsilon_{\rm v}$ = 8 pm-rad

 $\sigma_s = 3/6 \text{ mm}$ (without/with 3rd harm rf)

 $\tau = ^1 h$

top-up injection every few seconds (~7 nc, multiple bunches)



- 2 arcs of DBA cells with 32 ID beam ~90 m damping wigglers lines (4.3-m straights)
- · 4 arcs of TME cells

- 6 ea 120-m straights for injection, RF, damping wigglers long IDs, etc.

Notes on PEP-X Design



Notes on 3-phase PEP-X design study to date (May 2011):

- 1. Phase 1: Baseline design (155 x 8 pm-rad, 1500 mA, 4.5 GeV) complete
- 2. ERL configurations (assuming Cornell parameters) complete
- 3. "Ultimate" lattice (\sim 15 x 15 pm, 150-200 mA, 4.5 GeV) very preliminary
- 4. Cost estimates (very preliminary):
 - accelerator: ~400 k\$ (reuse PEP tunnel, utilities, RF, some components)
 - 16 beam lines + IDs + experimental hall: ~450 k\$
 - another 16 beam lines lines + IDs + experimental hall: ~450 k\$

Average spectral brightness approaching 10²³
Short pulses 10 psec (100 fs in occasional single bunches)
High coherent fraction at 10 keV
High current translates into high flux production

PEP-X Special Operating Modes



Short bunches

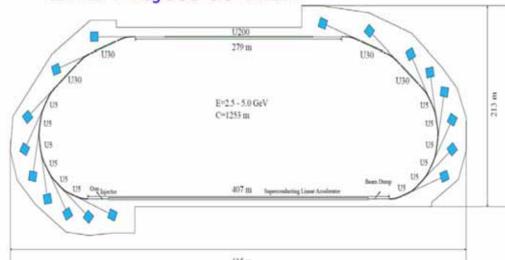
- The nominal rms bunch length is 3 mm which would be stretched to ~6 mm rms (20 psec) with a 3rd harmonic cavity in order to improve lifetime and reduce emittance growth due to IBS
- Localized bunch-shortening schemes are possible (e.g. crab cavities or y-z emittance exhange) – ps or less.
- A single short bunch (~100 fs) can be injected into a gap and allowed to circulate once or a few times around the ring. Emittance and bunch length increase as the bunch circulates due to CSR effects.

Lasing

- Studies indicate that a bunch having ~200-300 A pk and an emittance on the order of 20-30 pm-rad will lase at ~ nm in a single pass through a 50-100 m undulator. This peak current might be generated with beam manipulation or with a single injected bunch (see above) and then switched into a bypass to lase. Rep rates could be multi-kHz, limited by kicker rep rate.
- Preliminary studies indicate that partial lasing at a few nm from the unkicked stored beam may be possible. The rep rate would be the bunch frequency.

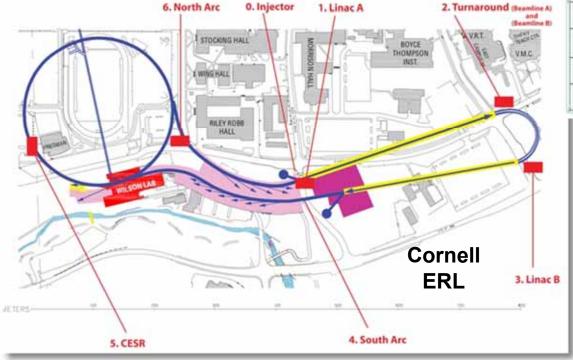
KEK-ERL Conceptual Design Layout

ERL Project at KEK



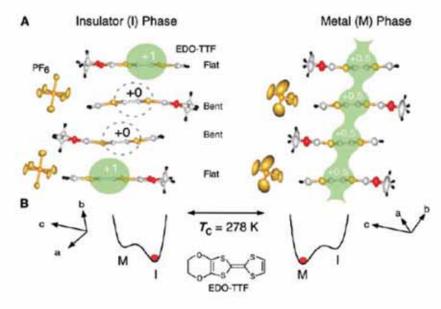
Average spectral brightness of 10²³
Short pulses of 2 ps (50 fs compressed)
High coherent fraction at 10 keV
Very low electron energy spread which helps long undulator performance

Operating Modes	A High Flux	B High Coherence	C - Short Bunch	
Energy (GeV)	5	5		
Current (mA)	100	25	25	
Bunch Charge (pC)	77	19	19	
Repetition Rate (MHz)	1300	1300	1300	
Geom. Emittance (pm)	30	8	120/9	11/9
RMS bunch length (fs)	2000	2000	100	1000
Relative energy spread	0.0002	0.0002	0.002	



Cornell ERL Parameters (KEK ERL parameters very similar)

Tickle and Probe (Timing)



photoinduced metallization ~ 1.5ps

Collet et al. Science (2005) 307, 86

Taken from
Overview of Energy Recovery Linacs,
talk by Ryoichi Hijima
ERL Development Group,
Japan Atomic Energy Agency,
on 1/29/07 at
Asian Particle Accelerator Conference

Weak photo excitation makes this organic salt material attractive for applications in switching devices with room temperature operation.

Implications for:
electron-lattice interactions
strongly correlated electron systems

dynamics of material = function of material

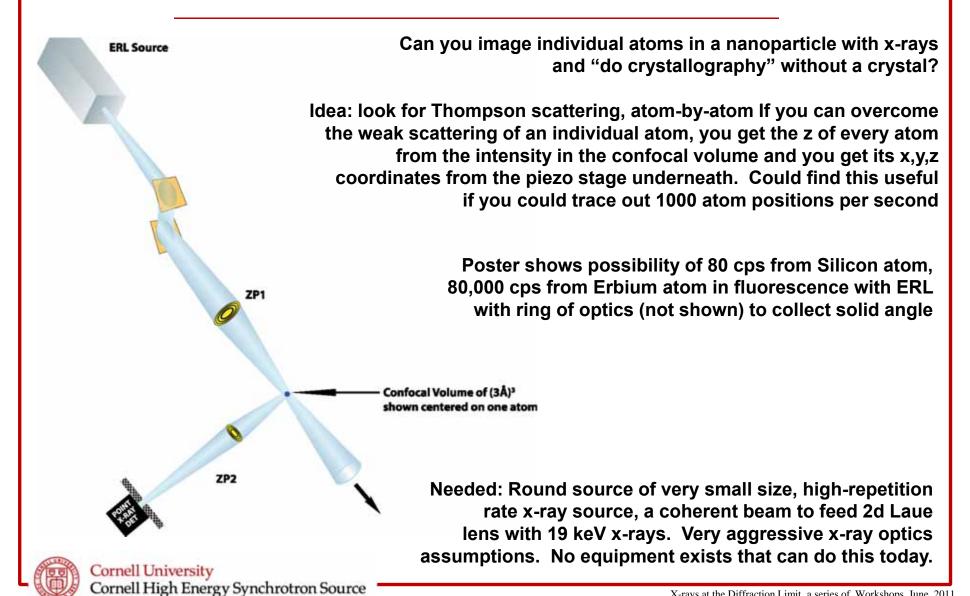
Chollet at end of paper "X-ray structural analysis and soft x-ray emission spectroscopy with femtosecond resolution, in addition to theoretical study, will be needed for clarifying the real mechanism of the observed gigantic photoinduced metallization and also will be important for molecular device-oriented research (ref. to Sokolowski-Titan.., Cavalleri.. & Rousse..)"





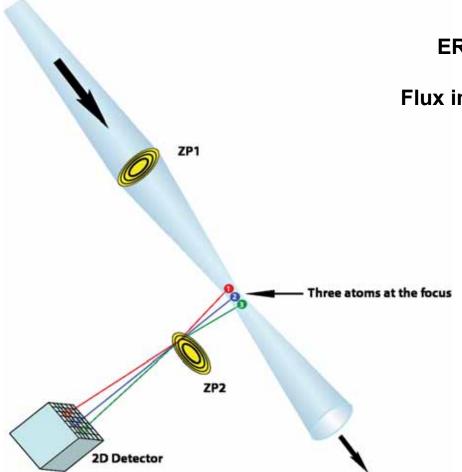
Single-Atom Confocal Microscope Idea by Don Bilderback





Confocal x-ray microscope concept with single atom resolution





ERL, 5 GeV, 25 mA, hi-coherence mode Confocal volume = $(3\text{\AA})^3$ Flux in focus ~ $2x10^{11}$ x-rays/sec @ 19 keV

> Si sample temperature rise ~ 0.03 K Only single ionizations expected at 1300 MHz rep rate

> > Radiation damage will be an Important issue and needs to be studied next



END